GOLDBERG BROTHERS, INC. Stainless Steel Straight Strap - Installation Instructions

Included Hardware ge bolts (4) Washers (6)

Straight strap hangers (2) Track stops (2) T-guide (1) T-guide screws (2) Carriage bolts (4) Hex lag bolts (6)

bolts (6) Cap nuts (4)
Basic Install Layouts

Anti-jump blocks (2) Anti-jump block screws (4)

1/2" Extensions

ADER/BLOCK

INISHED OPEN

WALL

Spacers (6) Hex key wrench (1)

ADER/BLOCK

INISHED OPENIN

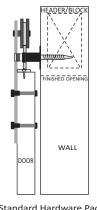
WALL


CASING

SIDE

. 7⁄8" or 11⁄4"

Extensions





Standard Hardware Pack

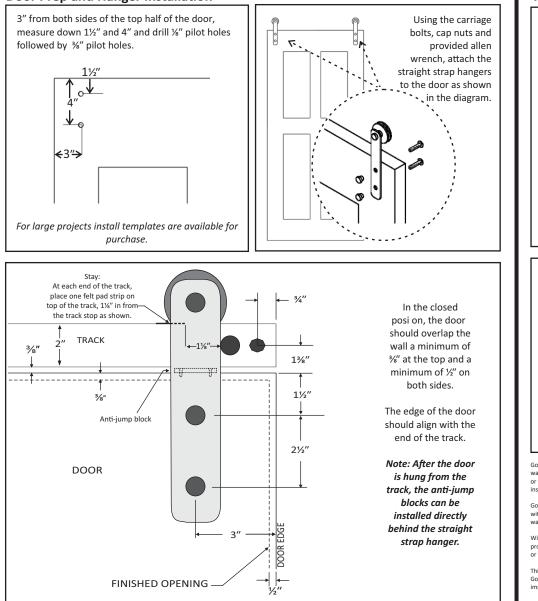
installed on track trim board that is

equal to or thicker than casing,

base, or other trim.

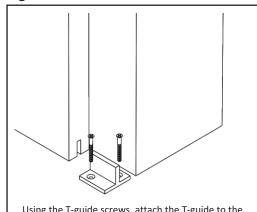
Standard Hardware Pack installed with no casing, base, or other trim.

Door Prep and Hanger Installation



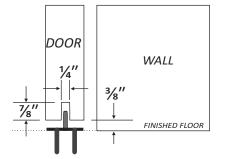
Standard Hardware Pack + ½" Extension Kit
installed where casing, base, or
other trim is up to ½" thick.Standard Hardware Pack + ½" or 1¼"
Extension Kit installed where casing, base,
or other trim is greater than ½".

T-guide Installation



Using the T-guide screws, attach the T-guide to the floor by aligning the edge of the guide with the edge of the finished opening as shown above.

Plumb the door before fastening door guide to floor.



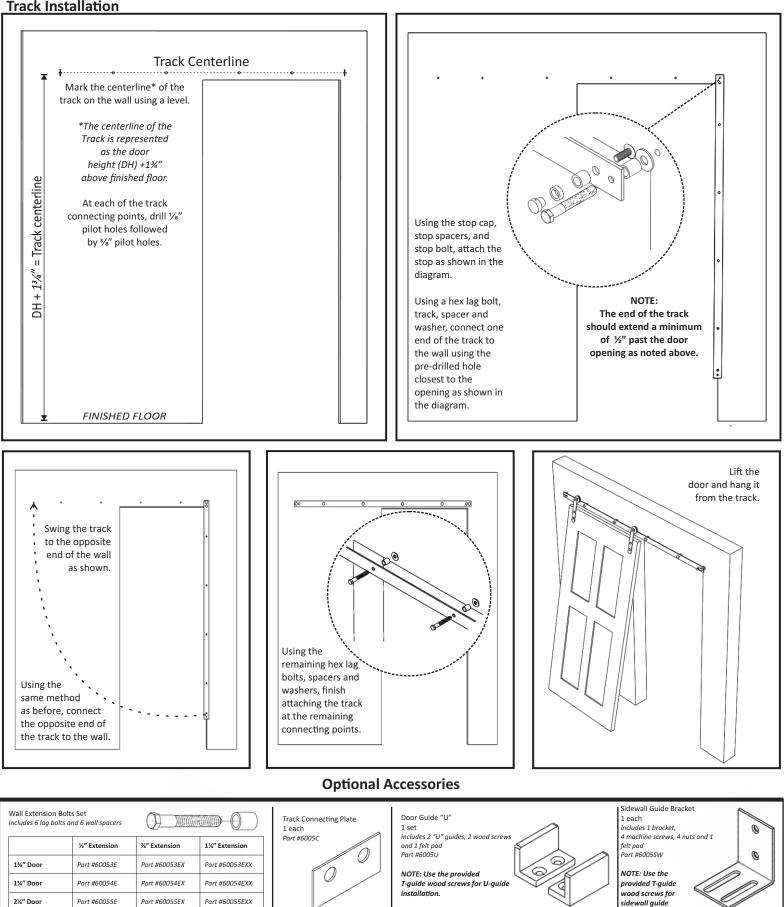
Goldberg Brothers barn door track and hardware sets come with a one-year manufacturer's warranty for defective parts under normal installation and use. Warranty is subject to repair or replacement of defective components at manufacturer's discretion and does not include installation costs.

Goldberg Brothers does not warrant the loss of finish at points where roller is in contact with track. Goldberg Barn Track is sold as a rustic finished hardware and Goldberg does not warrant the imperfections seen through the finish in the steel parts. It is part of the look.

With the exception of our stainless steel products, Goldberg Brothers does not warrant any products installed and used outdoors or where they are exposed to weather, running water or water condensation. Under these conditions, rust and other damage will naturally occur.

This warranty does not include loss or defects caused by elements outside the control of Goldberg Brothers, Inc., such as natural disasters, weather, fire, water leakage, abuse, improper installation, or anything else deemed out of the control of Goldberg Brothers, Inc. **Track Installation**

⊕



Soft Stop 1 set Includes 2 Soft Stop mechanisms, 2 triggers and 4 wood screws Part #6005SOFT11 (4'-7' track) Part #6005SOFT17 (8'+ track)

⊕

installation.

Goldberg Brothers, Inc.

Littleton, CO 80127

(303) 321-1099

10488 W Centennial Rd, Suite 100